

## BACHELOR OF ARTS IN EDUCATION STUDIES ANNUAL ASSESSMENT PLAN & FINDINGS 2010-2011 ACADEMIC YEAR

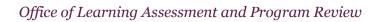
	PLO 1 Design Effective Curriculum and Instruction Design effective curriculum, instruction and assessment to meet the needs of diverse learners.	PLO 2 Child and Adolescent Development  Demonstrate knowledge of child and adolescent development in the cognitive, social, physical, and emotional domains.	PLO 3 Unique Needs of Special Learners Identify the unique needs of special learners and adapt curriculum and instruction to meet these needs.	PLO 4 Standards, Instruction and Assessment Apply alignment practices of standards, instruction and assessment to identified academic, district and state standards, goals and priorities as part of the planning and material selection process.	PLO 5 Research Skills Apply foundational research skills to a topic of interest in an area of education.
PSY 104		1			1
EDU 304	I	R	ı	I	
EDU 324/HIS 324	R	R	R		R
ESE 370/PSY 370	R				
EDU 372/PSY 372	R		R	R	
EDU 321	R		R	R	
EDU 371	R		R	R	
EDU 381	R		R	R	
EDU 382	R		М	R	
EDU 352	R			R	
EDU 498	М	М	М	M	М



## ANNUAL ASSESSMENT PLAN ENDINGS

PLO 1 - Design effective curriculum, instruction and assessment to meet the needs of diverse learners.


MEASURE	ACCEPTABLE TARGET	TOTAL NUMBER OF STUDENT RECORDS MEETING ACCEPTABLE TARGET	TOTAL NUMBER OF STUDENT RECORDS OBSERVED	ASSESSMENT RESULTS:  PERCENTAGE OF STUDENT RECORDS MEETING ACCEPTABLE TARGET	ASSESSMENT RESULTS:  1. EXCEEDS THE ACCEPTABLE TARGET  2. MEETS THE ACCEPTABLE TARGET  3. DOES NOT MEET THE ACCEPTABLE TARGET  4. INSUFFICIENT DATA
Direct Measure 1: Upper Division Course Work GPA	70% or higher must meet or exceed 2.5.	N/A	N/A	N/A	4. INSUFFICIENT DATA





DATA

Indirect Measure 1: Alumni Survey	70% or more of the Ashford Alumni (within three years of graduation) will indicate that their Ashford University degree has contributed to career success.	N/A	N/A	N/A	4. INSUFFICIENT DATA
Indirect Measure 2: Graduate Satisfaction Survey	70% or more of the graduating students will express satisfaction on the exit survey that assesses the students' impressions about their major area proficiency.	N/A	N/A	N/A	4. INSUFFICIENT DATA
PLO 2 - Demonstrate k	knowledge of child and adolescent developn	nent in the cognit	ive, social, physic	al, and emotional d	lomains.
MEASURE	ACCEPTABLE TARGET	TOTAL NUMBER OF STUDENT RECORDS MEETING ACCEPTABLE TARGET	TOTAL NUMBER OF STUDENT RECORDS OBSERVED	ASSESSMENT RESULTS:  PERCENTAGE OF STUDENT RECORDS MEETING ACCEPTABLE TARGET	ASSESSMENT RESULTS:  1. EXCEEDS THE ACCEPTABLE TARGET  2. MEETS THE ACCEPTABLE TARGET  3. DOES NOT MEET THE ACCEPTABLE TARGET  4. INSUFFICIENT





Direct Measure 1: Upper Division Course Work GPA	70% or higher must meet or exceed 2.5.	N/A	N/A	N/A	4. INSUFFICIENT DATA
Indirect Measure 1: Alumni Survey	70% or more of the Ashford Alumni (within three years of graduation) will indicate that their Ashford University degree has contributed to career success.	N/A	N/A	N/A	4. INSUFFICIENT DATA
Indirect Measure 2: Graduate Satisfaction Survey	70% or more of the graduating students will express satisfaction on the exit survey that assesses the students' impressions about their major area proficiency.	N/A	N/A	N/A	4. INSUFFICIENT DATA
PLO 3 Identify the uni	que needs of special learners and adapt cur	riculum and instru	ction to meet the	ese needs.	
MEASURE	ACCEPTABLE TARGET	TOTAL NUMBER OF STUDENT RECORDS MEETING ACCEPTABLE TARGET	TOTAL NUMBER OF STUDENT RECORDS OBSERVED	ASSESSMENT RESULTS:  PERCENTAGE OF STUDENT RECORDS MEETING	ASSESSMENT RESULTS:  1. EXCEEDS THE ACCEPTABLE TARGET



				ACCEPTABLE TARGET	2. MEETS THE ACCEPTABLE TARGET  3. DOES NOT MEET THE ACCEPTABLE TARGET  4. INSUFFICIENT DATA
Direct Measure 1: Upper Division Course Work GPA	70% or higher must meet or exceed 2.5.	N/A	N/A	N/A	4. INSUFFICIENT DATA
Indirect Measure 1: Alumni Survey	70% or more of the Ashford Alumni (within three years of graduation) will indicate that their Ashford University degree has contributed to career success.	N/A	N/A	N/A	4. INSUFFICIENT DATA
Indirect Measure 2: Graduate Satisfaction Survey	70% or more of the graduating students will express satisfaction on the exit survey that assesses the students' impressions about their major area proficiency.	N/A	N/A	N/A	4. INSUFFICIENT DATA



## PLO 4 Apply alignment practices of standards, instruction and assessment to identified academic, district and state standards, goals and priorities as part of the planning and material selection process.

MEASURE	ACCEPTABLE TARGET	TOTAL NUMBER OF STUDENT RECORDS MEETING ACCEPTABLE TARGET	TOTAL NUMBER OF STUDENT RECORDS OBSERVED	ASSESSMENT RESULTS:  PERCENTAGE OF STUDENT RECORDS MEETING ACCEPTABLE TARGET	1. EXCEEDS THE ACCEPTABLE TARGET  2. MEETS THE ACCEPTABLE TARGET  3. DOES NOT MEET THE ACCEPTABLE TARGET  4. INSUFFICIENT DATA
Direct Measure 1: Upper Division Course Work GPA	70% or higher must meet or exceed 2.5.	N/A	N/A	N/A	4. INSUFFICIENT DATA
Indirect Measure 1: Alumni Survey	70% or more of the Ashford Alumni (within three years of graduation) will indicate that their Ashford University degree has contributed to career success.	N/A	N/A	N/A	4. INSUFFICIENT DATA



Indirect Measure 2: Graduate Satisfaction Survey	70% or more of the graduating students will express satisfaction on the exit survey that assesses the students' impressions about their major area proficiency.	N/A	N/A	N/A	4. INSUFFICIENT DATA
PLO 5 - Apply foundat	ional research skills to a topic of interest in	an area of educati	on.		
MEASURE	ACCEPTABLE TARGET	TOTAL NUMBER OF STUDENT RECORDS MEETING ACCEPTABLE TARGET	TOTAL NUMBER OF STUDENT RECORDS OBSERVED	ASSESSMENT RESULTS:  PERCENTAGE OF STUDENT RECORDS MEETING ACCEPTABLE TARGET	ASSESSMENT RESULTS:  1. EXCEEDS THE ACCEPTABLE TARGET  2. MEETS THE ACCEPTABLE TARGET  3. DOES NOT MEET THE ACCEPTABLE TARGET  4. INSUFFICIENT DATA
	70% or higher must meet or exceed 2.5.	N/A	N/A	N/A	4. INSUFFICIENT DATA

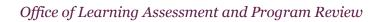


Direct Measure 1: Upper Division Course Work GPA					
Indirect Measure 1: Alumni Survey	70% or more of the Ashford Alumni (within three years of graduation) will indicate that their Ashford University degree has contributed to career success.	N/A	N/A	N/A	4. INSUFFICIENT DATA
Indirect Measure 2: Graduate Satisfaction Survey	70% or more of the graduating students will express satisfaction on the exit survey that assesses the students' impressions about their major area proficiency.	N/A	N/A	N/A	4. INSUFFICIENT DATA

## **OVERALL RECOMMENDATIONS**

It is recommended that the College of Education faculty review program learning outcomes, curriculum map, and assessment plan to ensure student learning can be effectively measured, program learning outcomes are accurately mapped to program course sequence, and targets are appropriately set. In addition, faculty should work closely with the College of Education assessment analyst to examine additional measurement opportunities and work to increase precision of existing measures (e.g., through Waypoint rubric implementation). Lastly, additional data should be gathered, increasing sample size and improving the accuracy and generalizability of findings.

ANNUAL ASSESSMENT PLAN ACTION ITEM STATUS REPORT							
OUTCOME	OUTCOME MEASURE KEY/RESPONSIBLE STATUS ANTICIPATED DATE OF						
OUTCOME	IVIEASURE	PERSONNEL					
		Faculty Chair, College		Fall 2011			
1	Program Assessment Plan	Completed					
Action Details	A Program Assessment Plan will be developed for the 2011-2012 Assessment Cycle.						





2	Program Assessment Plan	Faculty Chair, College of Education Faculty.	Completed	Fall 2011		
Action Details	A Program As	sessment Plan will be de	eveloped for the 2011-2012	2 Assessment Cycle.		
3	Program Assessment Plan	Faculty Chair, College of Education Faculty.	Completed	Fall 2011		
Action Details	A Program As	A Program Assessment Plan will be developed for the 2011-2012				
4	Program Assessment Plan	Faculty Chair, College of Education Faculty.	Completed	Fall 2011		
Action Details	A Program As	sessment Plan will be de	veloped for the 2011-2012	2 Assessment Cycle.		
5	Program Assessment Plan	Faculty Chair, College of Education Faculty.	Completed	Fall 2011		
Action Details	A Program As	A Program Assessment Plan will be developed for the 2011-2012 Assessment Cycle.				